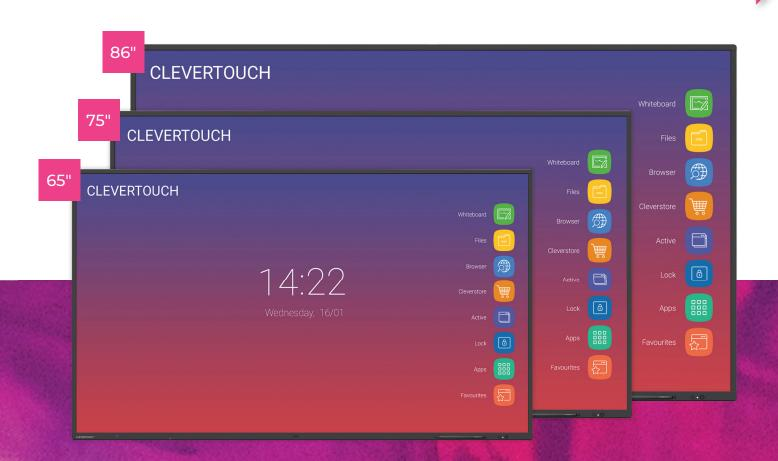

# CLEVERTOUCH® TECHNOLOGIES



Connecting people with technology

IMPACT Gen 2

#clevertouch | info@clevertouch.com



Multi-award-winning education solutions for the digital classroom

## **IMPACT Series Gen 2**

Interactive large format display designed for the blended learning environment.





Interactive **Display Technology** of the Year AV Awards 2019 - Winner



Installation Best of Show Award at ISE Rest of Show 2020 - Installation Winner



Best of Show Tech & Learning

Rest of Show InfoComm 2020 - Winner



Best of Show Installation

Rest of Show InfoComm 2020 - Winner



**Collaboration Innovation** AV News 2020 - Winner

## **Key Features**

Compatible with Google Workspace and Microsoft 365

You can prepare resources anywhere at any time

Designed for hybrid learning Students can participate in and out of the classroom

Free apps and software

Cleverstore, LYNX Whiteboard

Screen mirroring for 50 devices With 6 mobile devices shown on your IMPACT Plus - Clevershare

Full screen digital signage capabilities ClevertouchLive App

Customise your home screen

With your school's colours, logos, photos and preferred apps and software - ClevertouchLive

Control and troubleshoot remotely

Via MDM Remote Management

Elevated connectivity

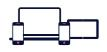
Latest generation USB-C for charging and ethernet, plus all other connectivity ports for connecting a range of devices.



Save time lesson planning with subscription-free software



Send messages, alerts and media to all of your Clevertouch screens remotely.



Screen mirroring with built-in teacher controls



High Precision Technology



Apps for Blended Learning



Making integration and installation easier

#### **IMPACT Gen 2** Available in a range of sizes

65" | 75" | 86"

#### Audio .

2 x 15W speakers for crystal clear sound quality from anywhere in the room.

#### Remote Management •

View, control, update and troubleshoot remotely. Your IT office can work on your Clevertouch screen without needing to come to the classroom. You'll always have the latest versions of apps and software without needing to install any files when you should be teaching.

#### Cloud Accounts •--

Sync with your Cloud accounts so that you can work anywhere at any time.





#### **High Precision Technology** •

Our patented Super Glide Touch technology offers the most fluid writing experience on a touchscreen. It's as smooth as writing on a whiteboard – with no lag. With the ability to differentiate between palmerase, fingertouch, and stylus-writing, there's no need to change settings mid-flow.

#### LUX 8.0

Easy to use interface. Simple, quick, intuitive apps and gestures designed to make everyday tasks seamless.

#### Clevershare •

Screen mirror with images, video and audio.



#### Cleverstore

Access hundreds of free teaching apps to make lessons more engaging.

#### Comprehensive Warranty

No ongoing subscription charges.

#### Infinity Whiteboarding

Never run out of space with our infinite canvas. With numeracy tools, handwriting-to-text recognition, and the ability to insert images and shapes, all of which can be saved, printed or shared to student devices.

#### Connectivity

Huge connectivity including one of the latest USB-C ports. Allows single cable connection for audio, video and touch.

#### LYNX Whiteboard

Whiteboarding made easy with a huge selection of pen & art tools to choose from.

## What's New?



Built-in array microphone - all

lessons can be recorded with sound

3GB RAM 32GB ROM



Latest generation USB-C with charging and hardware optimisation

## Extras



With the NFC pen tray teachers can be assigned with a fob card that carries all their settings and accounts, so there is no need for a lengthy log-in process



clevertouch.com | info@clevertouch.com



## Quick Launch Menu for instant teaching tools

Your most commonly used apps are available with one touch and are easily accessible via the Quick Launch Menu.



The Clevershare App is free to download and compatible with Android, Windows, iOS and Chrome devices. Up to 50 devices can connect with the Clevertouch screen and share content – images, video, and audio. The presenter has full control over what is shared, and can show up to 4 device screens simultaneously, increasing student collaboration and participation within every lesson. Now includes touch-back.



Make notes, diagrams or images, add and scroll through multiple pages, insert an image or change the background colour. Now includes handwriting and formula recognition.



Double click on files to open them, as well as easily copy, cut and paste, so it's just like using a PC. Personal Cloud Storage integration.



Explore the internet without needing a computer, using the IMPACT™, Chrome and Chromium browsers.



Cleverstore contains hundreds of apps in all subjects and a range of languages, including literacy, STEAM and languages. Each app is tested by our team, to make sure no adverts, in app purchases, or inappropriate content gets through. We've partnered with the most popular educational app developers to give you apps that you can really make use of in the classroom.



Easily go back to recently used apps using the Active button with split-screen mode.



Protect your Clevertouch with a password by using Lock.



All of your integrated and Cleverstore apps can be found here.



All your favourite apps in one place, including Settings.




Exclusive to Clevertouch

## ClevertouchLive App: Messaging

With ClevertouchLive App your IMPACT isn't just a screen for teaching or presenting, it's also a communications tool. Use it to broadcast messages, alerts and important information to students, staff and visitors.





Dynamic and integrated

## ClevertouchLive: Home Screen

Customise your home screen so it's unique to your school or district. With the ClevertouchLive App, you can group screens so they are representative of your messaging and create user and group profiles.

### Personalise your launcher page

- Group by subject, schools, age group, campus, district and more it's totally flexible
- Show the apps you want. Either from the Cleverstore, or add your own
- Lockdown settings so teachers have to stay within your guidelines
- Add your school logo, colours and background images
- Custom clocks

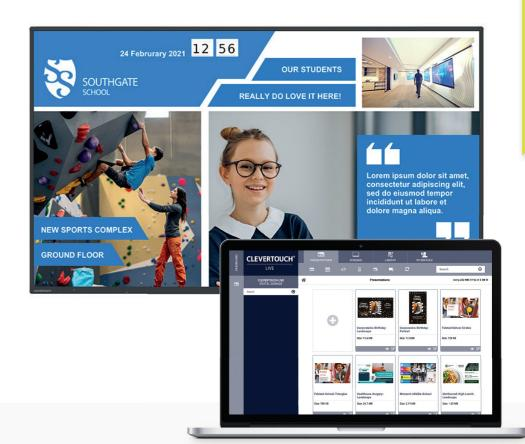
## It's simple!

- Go to ClevertouchLive
- 2 Sync your IMPACT screen
- 3 Choose your UI layout



clevertouch.com | info@clevertouch.com | info@clevertouch.com





Dynamic and integrated

## ClevertouchLive

ClevertouchLive is the Content Management System Platform (CMSP) for all Clevertouch Technologies innovations.

#### Personalise your launcher page

- Display digital signage messaging when it's not in use.
- Add apps from the Cleverstore or upload your own apk files send to all your interactive displays without needing to manually install them on individual screens.
- Send alerts and announcements to your audience.
- Weather warnings, stranger alerts, fire alarms.
- Call staff/students to other locations.

























## Cleverstore

It's easy to hold students' attention when there's something new on the screen. We've hand-picked apps from educational app developers that support Common Core State Standards in the US and the National Curriculum in the UK.

#### Apps for everyone

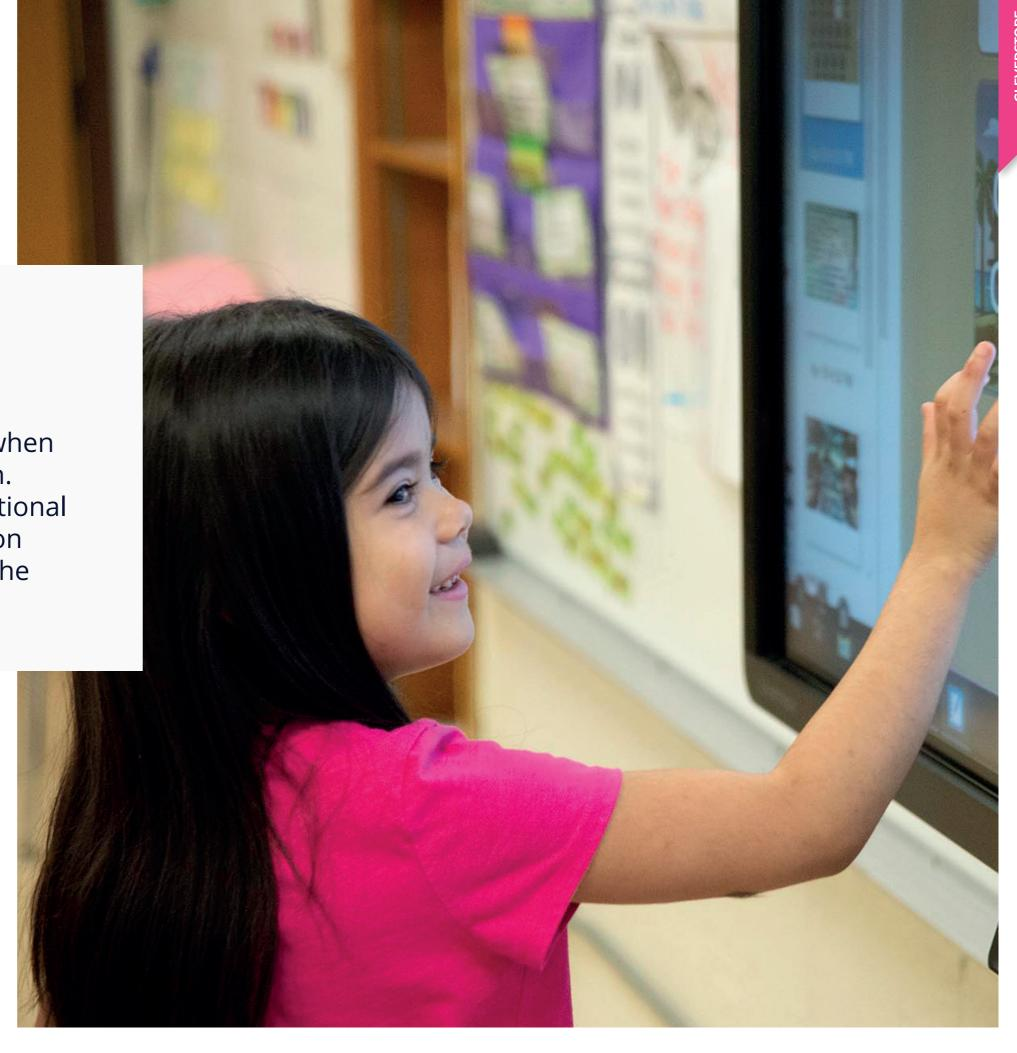
With apps for all ages and in most subjects, there are loads to choose from to help support your lessons. From Coding to Math, Literacy, and Science, as well as games and stories, Cleverstore has everything you

#### Dual language

Not only are most of our apps available in a variety of languages, but some also support dual language, allowing you to teach languages such as French, Spanish, and German as you go along.

#### A store you can trust

Our App Team checks every app that's submitted to the store so there is no inappropriate content. We want to enable teachers to download apps as lesson resources – so all apps are suitable for the classroom.



## Clevershare

Collaborate with ease - connect up to 50 devices, including phones, tablets and laptops. Screen mirror with images, video and audio.

With touch-back for two-way control, the presenter has full control over what is shared and can show 6 screens simultaneously, increasing collaboration and participation within every session.



#### Share content with any device

Up to 50 devices can connect with the Clevertouch screen and share content – images, video, and audio. Now with touch-back for two-way control.

The presenter has full control over what is shared and can show up to 6 device screens simultaneously, increasing collaboration and participation within every session.

#### **Mastering Mode**

This optional mode will allow you to manually accept or reject from the Clevertouch screen when someone attempts to connect via Clevershare.

#### Chromecast and Airplay

There is an optional button you can swipe in the settings that will allow you to natively connect your device this way.

#### Clevershare App

Any device can download the Clevershare App and connect instantly by typing in the code on the Clevertouch screen. Clevershare App is free to download and compatible with Android, Windows, iOS, and Chrome devices.

#### Clevershare Dongle (optional extra)

Use the USB-C Clevershare dongle to share content. No need to download any app or driver, so ideal for companies that do not allow downloads to devices.

#### How to connect

You can connect via the Clevershare App if your device is on the same Network as the Clevertouch. Use Advanced Mode for additional encryption and dual sub-networks. There is a Hotspot option if you are unable to use the network.



Optional Extra

#### Clevershare Dongle

USB-C connection

Compatible with IMPACT Plus

Works in conjunction with t Clevershare App



#### Clevershare App

Works on any device

Free to download

Compatible with Android, Windows, iOS & Chrome Devices



Whiteboarding made easy with a huge selection of pen & art tools to choose from

## LYNX Whiteboard

The most dynamic, intuitive user experience of any whiteboard – completely redesigned for a touchscreen, with drag and drop, pinch to zoom, and easy swipe menus.





## Captivating Lessons

#### Natural handwriting

Our new pen type allows users to have a more natural feel to their writing. Pressure and velocity will help to decide the thickness of the line as the user writes – like a real pen.

#### Multi-Purpose

Split the screen so that you can look online while your lesson is open, and drag content across.

#### **Dual Pen**

Two users can choose different pens, or different tools, and use them simultaneously, providing a more natural feel.

#### Increase student Engagement

Search videos from YouTube, images from Unsplash, panoramic images – all without leaving your app. Safe Search enabled, ensuring content is suitable for children.

#### **Get Creative**

With dozens of teaching tools at your fingertips.

#### Fun, Shareable Activities

Create your own activities with customizable content. Activities will automatically be saved to your LYNX Cloud, so that you can share them with colleagues.

#### Collaborate with ease

Students can scan a QR code with their personal device and either join the activity during the lesson, or save it to do at home.

#### Quickly switch formats

Convert files from Office formats into LYNX files, ready to be used within LYNX. Word, Excel and PDF files can easily be converted. Drag interactive whiteboard or Smart Notebook files in bulk and they will automatically convert into a LYNX file.











Hundreds of tools to increase student engagement in a blended learning environment.

#### Access the cloud & Log in from anywhere

Create lessons on the go, at home, or in another classroom, on any device.

Your school can set up a LYNX Cloud account, so content and resources can be shared.

#### Great for distance learning

Set work, deploy and give students their own log-ins.

#### Download & Upload

Log into any Clevertouch and download your LYNX files, great if you aren't in your usual classroom.

#### Set Homework

Set homework activities for your students

#### Sync with other cloud-based drives

Get content from Dropbox, OneDrive, LYNX Cloud or Google Drive and input it directly into your lessons













## Snowflake

Educational software that brings interactivity to your school and boosts classroom engagement by using Smarter Human Interaction. Snowflake enables teachers and students to tell engaging, interactive stories that align closely with the curriculum, it provides a safe community for online and small group collaboration, and it allows simultaneous personalised instruction making curriculum relevant to students' lives.



#### Zones

Snowflake is the only educational technology software allowing you to divide your touchscreen into independent, personalised zones. Snowflake transforms the classroom into a fun, motivating, and engaging active learning environment.

#### Personalised Learning

Together with its online version, Snowflake creates an active learning system well adapted to personalised learning. It enables educators to choose the teaching resources that work best for their students and display different content and activities in a different Zone.

#### Providing the right scaffolds

Every age and subject has different needs; Snowflake offers a unique configurator that allows the schools' IT Administrator to select the appropriate scaffolds of both tools and content their teachers need.



## Stage Lite

Stage is a hassle-free unified communications solution designed for both on-site and distributed teams. Its clean interface and intuitive functionalities constitute a tool that makes collaboration easy and work more efficient.

## Collaborative Whiteboard for hybrid working and learning

Work together in real-time to annotate documents and create whiteboards.

#### Chat

There's an inbuilt text-chat feature.

#### Import Lessons

You can import lessons from Snowflake and work on them together

#### **Browser Based**

Anyone can join, as long as they have the meeting code - there's no need to download any software

No Download Required!



Get started today in 3 simple steps:

- Visit Stg.Live
- 2 Enter your code
- Start Collaborating



**Take Control** 

## Remote Management

IT departments & administrators can take control, without needing to leave their office. Control multiple Clevertouch devices by linking your entire fleet of Clevertouch screens to your Remote Management MDM account, so that you can control them from anywhere.

#### Update or remove apps

With the functionality to add .apk files to some or all of your Clevertouch displays, your organisation can always have the latest apps available to use.

#### Over-The-Air updates

Our OTA updates are just one click away to get the latest firmware on your screen. We will never charge you for firmware updates.

#### View status information

IT managers can troubleshoot without needing to leave their office. Look up individual Clevertouch screens, view the display in realtime, edit settings, or restart devices remotely.

#### Group and tag

If you have a group of screens being used by a certain department, you can deploy the same apps and settings, so that there is a standardized experience for everyone in that department.











# IMPACT GEN 2

#### **IMPACT Gen 2** Specifications

#### Display

**CLEVERTOUCH®** 

**TECHNOLOGIES** 

Diagonal Size	65" 4K, 75" 4K, 86" 4K
Screen Type	TFT LCD - Direct LED Backlight
Aspect Ratio	16:9
Display Colours	1.07 Billion (10 bit)
Resolution	4K UHD (3840 x 2160)
Response Time	5ms
Refresh Rate	60Hz
LCD Viewing Angle	178°
Brightness	400 cd/m2
Contrast Ratio	<b>65"</b> 4000:1 <b>75"</b> 4000:1 <b>86"</b> 4000:1
Dynamic Contrast Ratio	<b>65"</b> 5000:1 <b>75"</b> 5000:1 <b>86"</b> 5000:1
Glass Hardness	Tempered Glass - Mohs Level 7
NEW Glass Type	Low Parallax 1mm Air Gap - Heat tempered - Anti Glare - Super Glide Surface
Main Board	MS848 - MStar
Life of Screen	50,000 hours

Interactivity	
Writing Technology	High Precision IR Technolgy
Continuous Touch Points	20
Touch Resolution	32768x32768px
Response Time	≤5ms
Touch Accuracy	1.5mm
Minimum Object Size	3mm
Touch Tool	Finger, Gesture, Passive Infrared pen
Simultaneous Writing	Yes
Ink In Tools	Yes - LYNX
Pens Included	2
Pen Type	Dual Recognition Stylus
Pen Holder	Optional Extra
Pen Tip Diameter	3mm/7mm
Pen & Touch Differentiation	Yes
Pen Identities	2
Palm Rejection	Yes
Annotation Over Any Source	Yes
Classroom Essential Apps	Includes Whiteboard, Annotate, Timer, Media Players, Browser, PDF Reader, Screen Record, Spinner, Voting, Maths Tools
Compatibility	Windows 10, Linux, Mac, Android, Chrome
Tracking Rate	6m/s
Scan Rate	200Hz
Gestures & Edge Swipes	Windows Supported, OSX with additional Driver

#### Connectivity

OPS Slot	1 - Intel® spec 80Pin
HDMI In	3
HDMI Out	1
USB-A 2.0	3 (1 USB port only for system upgrade)
USB Touch (type B)	2
USB A 3.0 (Faster Data Transfer)	3
<b>NEW USB C</b> (Video, Audio & Touch)	1 (Supports 65W Charging)
LAN In (RJ45)	1
RS-232	Yes
Wake-on-Lan	Yes
Wireless Adapter 2.0 + WAP	Yes
Clevertouch WiFi Module	Yes
NEW Bluetooth	Yes - 5.0
VGA In	1
Audio In	1 (3.5mm)
Optical Out	1 (Coax)
Headphone	1 (3.5mm)
Total touch out ports	2
NFC Reader / Writer	Optional Extra
Camera	Optional Extra
Proximity Sensor	No
WiFi	IEEE 802.11a/b/g/n/ac (2.4 and 5 GHz bands)
WiFi Speed	Capable of speeds up to 433Mbps

#### Computing

Operating System	Android Oreo 8
System Version	LUX 8
NEW RAM	3GB
NEW Internal Storage	32GB
CPU	Dual Core A73+Dual Core A53
GPU	Dual Core Mali G51
Android Resolution	4K
Integrated LUX UI	Yes

#### Audio

Speakers	2 x 15 Watt Speakers
Audio Out	Yes
SPDIF / Fibre	Yes
Sound Channel	2
NEW Line Array Microphone (noise cancelling)	Yes – Omni-directional up to 8 meters

## **CLEVERTOUCH® TECHNOLOGIES**

**IMPACT Gen 2** Specifications

#### Power

IMPACT GEN 2

Power Requirements	100 - 240V 50/60Hz 4.0A
Power Consumption (Normal)	<b>65"</b> 142W <b>75"</b> 165W <b>86"</b> 195W
Power Consumption (Standby)	< 0.5 Watts
Ultra Quiet Fanless Design	Yes

#### Operating & Storage Environment

Operating Temperature	0° to 40°
Storage Temperature	-20° to 60°
Operating Humidity	10% to 90% RH
Storage Humidity	10% to 90% RH
Altitude	Below 5000 metres

#### **Physical Specifications**

Panel Dimensions	<b>65"</b> 1489x891x86mm <b>75"</b> 1709x1013x89mm <b>86"</b> 1957x1153x86mm
Packed Dimensions	<b>65</b> " 1628x208x992mm <b>75</b> " 1860x280x1132mm <b>86</b> " 2112x280x1273mm
Net Weight	<b>65</b> " 39.5Kg <b>75"</b> 53Kg <b>86</b> " 67.7Kg
Packed Weight	<b>65"</b> 49.7Kg <b>75"</b> 62.8Kg <b>86"</b> 80.8Kg
VESA Mount Point	65" 600×400mm 75" 800×400mm 86" 800×600mm

#### Warranty

Warranty term and upgrade options vary by region. Contact your local reseller or distributor for information and visit clevertouch.com/about/warranty

#### Compliance & Certification

Regulatory Certification

CE, FCC, UL, Energy Star & EEC







#### IMPACT™ Built-in Features

LYNX™ App With Online Lesson Planning	Yes
Cleverstore™ App Store For Education	Yes
Embedded Digital Signage	Yes
Clevershare™ Mirroring Any Device To The Board	Free for the life of the screen (touch back)
Integrated Personalised Accounts Profiles	Yes
Cloud Account Access	ConeDrive
Embedded Room Booking	Yes
Whiteboard Annotation	Yes
Email Out Direct From Touchscreen	Yes
Scan QR Code For Saving Work	Yes
CleverMessage™ - Instant Alert Messaging	Yes
Over-the-Air Updates	Yes
Remote Management Of Touchscreens (MDM)	Yes - Five year license

#### Packed Contents - Inside your Clevertouch Box

What's In The Box	(1) Clevertouch IMPACT 2™
	(1) 1.5M Length HDMI Cable
	(1) 3M Length USB cable (A-B)
	(1) 1.5M USBC Cable
	(1) 3M Regional Power Cable
	(1) Remote Control
	(2) Batteries for Remote Control
	(2) Dual Recognition Stylus
	(1) User Guide
	(1) Quick Install Guide
	(1) Clevertouch WiFi Module

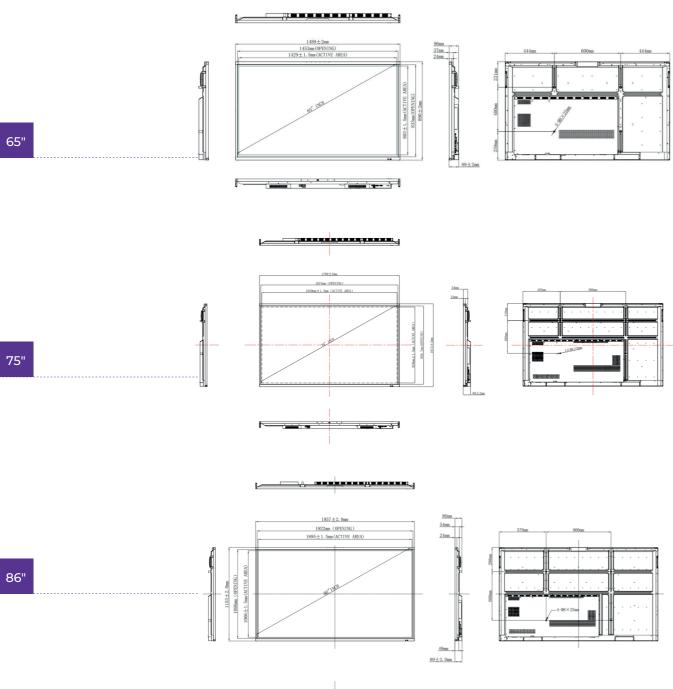
#### Installation

The installation of this product should be completed by a qualified installer. Use of components not supplied by Clevertouch or not meeting minimum specifications may impact performance, safety and warranty. For more information, visit clevertouch.com  $\,$ 

#### Support

For all Clevertouch products, visit: support.clevertouch.com

IMPACT GEN 2





## Why Choose Clevertouch Technologies?

- ✓ Trusted Brand
- ✓ No ongoing cost
- ✓ Free training
- ✓ Part of a Digital Ecosystem of products control them all from one online platform
- ✓ Supports Remote Learning
- ✓ Dedicated Support Team
- ✓ Free updates and new features



