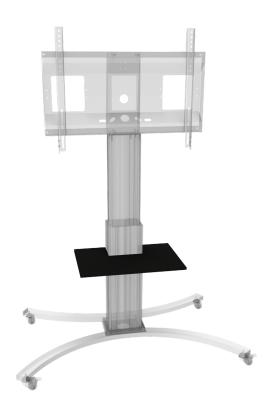


FRONT SHELF

CONNECTS TO CENTRAL ALUMINUM COLUMN



PRODUCT

Sturdy front shelf can be connected to the central column.

FEATURES

- > Compatible with SCETA and SCEXL series
- > Front shelf connects to the central column
- > Steel 2mm
- > Powder coated in black, RAL 9005
- > Assembly material included (4x sliding block with thread, 4x nut with integrated washer)
- > Carries up to 10 kg

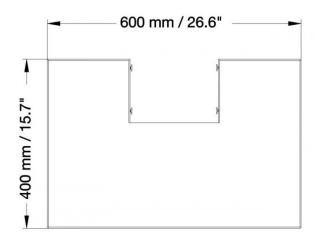


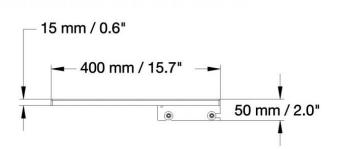


max. toad 10 kg / 22 lbs

Item number	FSH-SM	
Load capacity	10 kg	22 lbs
Width / Height / Depth	600 mm / 15 mm - 50 mm / 400 mm	23.6" / 0.6" - 2" / 15.7"
Weight	3,4 kg	7.5 lbs
Packages	Package dimensions WxHxD	Package weight
FSH-SM	530 x 60 x 430 mm / 20.9 x 2.4 x 16.9"	3,9 kg / 8.5 lbs

DIMENSIONS in mm / inch





MANUFACTURER:

CONEN Produkte GmbH

Conenstr. 4

Germany

54497 Morbach-Gonzerath

Phone:

+49 (0) 6533 75-100

Fax: +49 (0) 6533 75-600 E-Mail: info@conenmounts.com

www.conenmounts.com



08/29/2022 Page 2/2